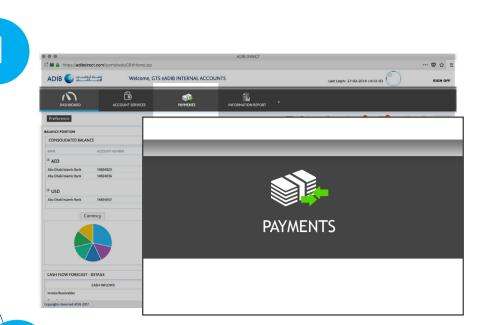
ADIB Direct

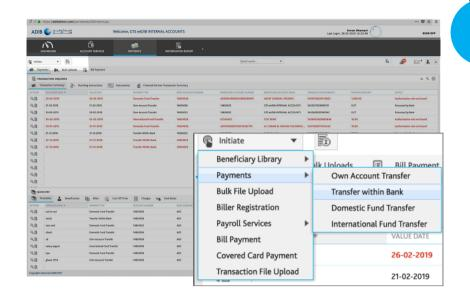
Initiate Funds Transfer



A simple guideline for new eADIB users... Go to https://adibdirect.com/iportalweb/

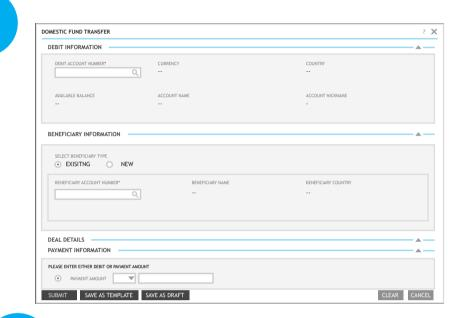






Go to Initiate>Payments Select the type of Payment e.g. Dumestic Funds Transfer

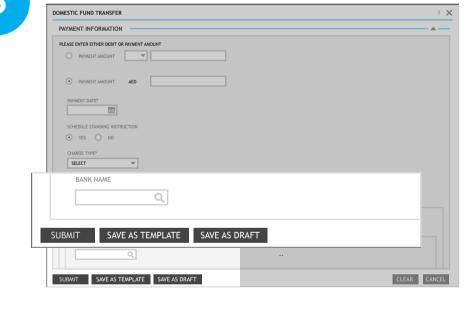
Fill the Payment Transaction Form with Beneficiary and **Payment Information**

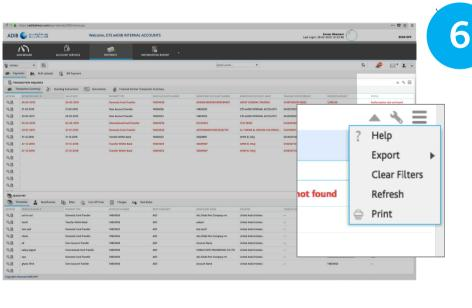


DOMESTIC FUND TRANSFER PAYMENT INFORMATION PLEASE ENTER EITHER DEBIT OR PAYMENT AMOUNT O PAYMENT AMOUNT 111111 SCHEDULE STANDING INSTRUCTION YES NO CHARGE TYPE* SELECT CLEAR CANCEL PURPOSE OF TRANSFER*

You may also setup the payment as an Standing **Instruction** for recurring payment under Payment Information

Complete the form and click **SUBMIT**. You may also save this payment as **TEMPLATE** or as **DRAFT** for future use





On the **Transaction** Summary Widget click on Refresh to view the status of the transaction

For any inquiries please free to contact us as per below information:





Business Banking Customers +971(2) 6578777

Still need more help?

Click here to learn how to use **ADIB Direct key functions**